

# Datasheet for ABIN7426637 anti-IL-6 antibody (AA 27-212)





# Overview


Quantity:	100 μL
Target:	IL-6 (IL6)
Binding Specificity:	AA 27-212
Reactivity:	Rhesus Monkey
Host:	Mouse
Clonality:	Monoclonal
Conjugate:	This IL-6 antibody is un-conjugated
Application:	Western Blotting (WB), Immunohistochemistry (IHC), Immunoprecipitation (IP), Immunocytochemistry (ICC)

# **Product Details**

Purpose:	Monoclonal Antibody to Interleukin 6 (IL6)
Immunogen:	Recombinant Interleukin 6 (IL6) corresdonding to Pro27~Met212 with N-terminal His Tag
Clone:	18#
Isotype:	IgG2b kappa
Specificity:	The antibody is a mouse monoclonal antibody raised against IL6. It has been selected for its ability to recognize IL6 in immunohistochemical staining and western blotting.
Cross-Reactivity:	Human
Purification:	Protein A + Protein G affinity chromatography


# **Target Details**

Target:	IL-6 (IL6)
Alternative Name:	Interleukin 6 (IL6 Products)
Background:	MGI2-A, MGI2A, HGF, BSF2, HSF, IFNB2, B-Cell Stimulatory Factor-2,
	Hybridoma/Plasmacytoma Growth Factor, Hepatocyte Stimulating Factor, Cytotoxic T-Cell
	Differentiation Factor
Pathways:	TLR Signaling, Hormone Transport, Negative Regulation of Hormone Secretion, Myometrial
	Relaxation and Contraction, Positive Regulation of Immune Effector Process, Production of
	Molecular Mediator of Immune Response, Regulation of Carbohydrate Metabolic Process,
	Autophagy, Cell RedoxHomeostasis, Cancer Immune Checkpoints, Inflammasome
Application Details	
Application Notes:	Western blotting: 0.5-3 μg/mL
	Immunohistochemistry: 5-30 μg/mL
	Immunocytochemistry: 5-30 μg/mL
	Optimal working dilutions must be determined by end user.
Comment:	The thermal stability is described by the loss rate. The loss rate was determined by accelerate
	thermal degradation test, that is, incubate the protein at 37°C for 48h, and no obvious
	degradation and precipitation were observed. The loss rate is less than 5% within the expiration
	date under appropriate storage condition.
Restrictions:	For Research Use only
Handling	
Format:	Liquid
Buffer:	0.01M PBS, pH 7.4, containing 0.05 % Proclin-300, 50 % glycerol.
Preservative:	ProClin
Precaution of Use:	This product contains ProClin: a POISONOUS AND HAZARDOUS SUBSTANCE which should be
	handled by trained staff only.
Storage:	4 °C,-20 °C
Storage Comment:	Store at 4°C for frequent use. Stored at -20°C in a manual defrost freezer for two year without
	detectable loss of activity. Avoid repeated freeze-thaw cycles.
Expiry Date:	24 months



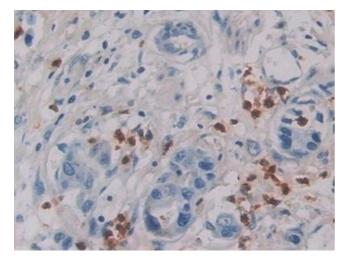
## **Western Blotting**

**Image 1.** Detection of IL6 in Human Leukocyte lysate using Monoclonal Antibody to Interleukin 6 (IL6)



#### **Western Blotting**

**Image 2.** Detection of Recombinant IL6, Simian using Monoclonal Antibody to Interleukin 6 (IL6)



## **Immunohistochemistry**

**Image 3.** Detection of IL6 in Human Breast cancer Tissue using Monoclonal Antibody to Interleukin 6 (IL6)

Please check the product details page for more images. Overall 5 images are available for ABIN7426637.